

# Maryland

2023-2024 Family Survey Fall 2023



Report created by Panorama Education



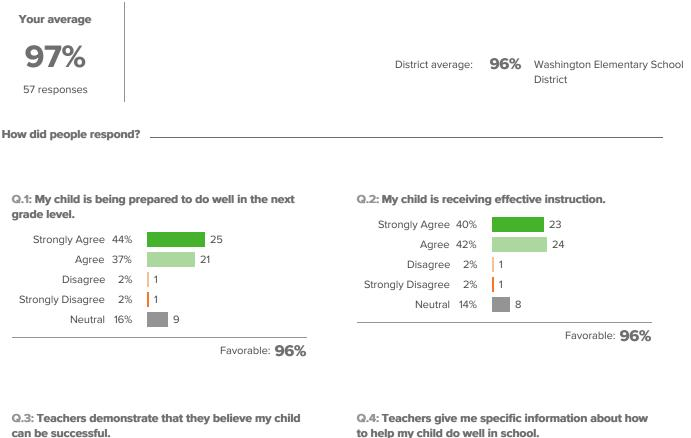
# Summary

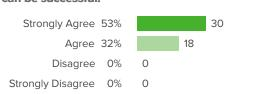
Topic Description	Results	Compa	Comparison	
Academic preparation	97%	96%	Washington Elementary School District	
District Climate	89%	89%	Washington Elementary School District	
Parent engagement	97%	<b>97</b> %	Washington Elementary School District	
Safety and behavior	<b>78</b> %	85%	Washington Elementary School District	
School Fit Families' perceptions of how well a school matches their child's developmental needs.	100%	96%	Washington Elementary School District	
School operations	88%	91%	Washington Elementary School District	
<b>Social Awareness</b> How well students consider the perspectives of others and empathize with them.	91%	96%	Washington Elementary School District	
Student support	92%	94%	Washington Elementary School District	
<b>Supportive Relationships</b> How supported students feel through their relationships with friends, family, and adults at school.	94%	96%	Washington Elementary School District	

#### 57 responses



# **Academic preparation**



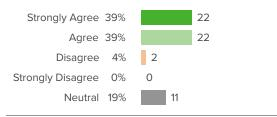


9

Neutral 16%

Favorable: 100%

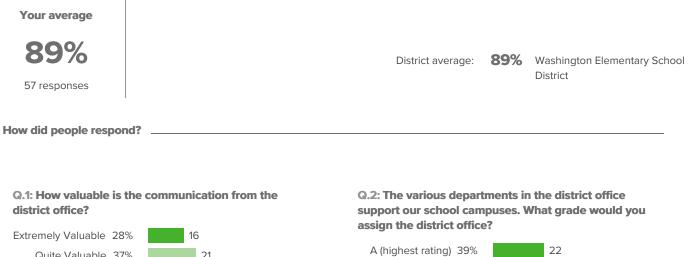
to help my child do well in school.



Favorable: 96%



# **District Climate**



Quite Valuable37%21Somewhat Valuable4%2Not Valuable At All0%0Neutral32%18

Favorable: 95%

Favorable: 82%

25

10

0

0

B 44%

C 18%

D 0%

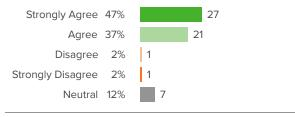
F (lowest rating) 0%



### **Parent engagement**

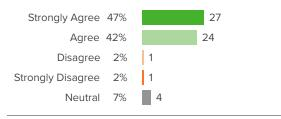


Q.1: I am kept informed about my child's grades and academic progress.



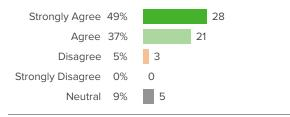
Favorable: 96%

#### Q.2: I am kept informed about activities like after school programs, parent workshops and other events.



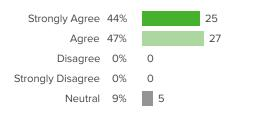
Favorable: 96%

# Q.3: My child's teachers are available to discuss my child's learning needs with me.



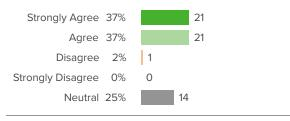
Favorable: 94%

# Q.4: I know how to get involved in my child's education.



Favorable: 100%

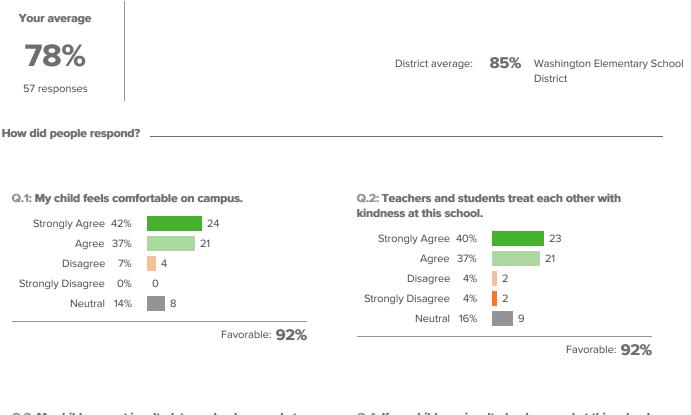
# Q.5: I feel that the feedback from students and community are valued and considered in decision making.



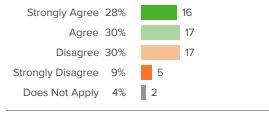
Favorable: 98%



### Safety and behavior



# Q.3: My child was not insulted, teased or harassed at this school.



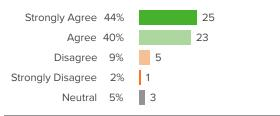
Favorable: 60%

# Q.4: If my child was insulted or harassed at this school it was related to:



Favorable: 56%

#### Q.5: I am kept informed about my child's behavior.



Favorable: 89%

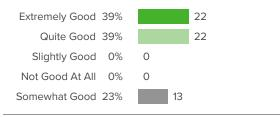


# **School Fit**



#### Q.1: Given your child's cultural background, how good

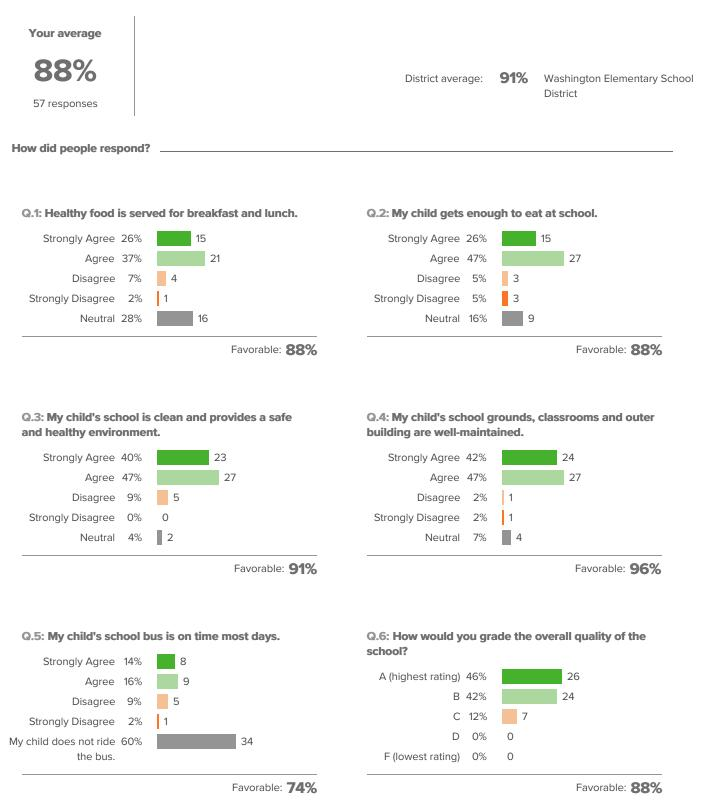
#### a fit is his/her school?



Favorable: 100%



## **School operations**

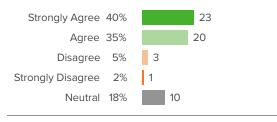




### **Social Awareness**




Q.1: Adults in this school are good examples of how we should treat each other (like respect, responsibility, and fairness).



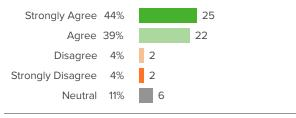
Favorable: 91%



### Student support

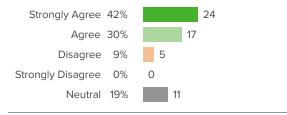


Q.1: My child knows there is an adult at school whom they can go to for help with an academic problem.



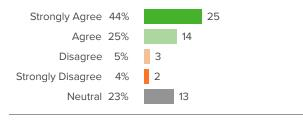
Favorable: 92%

#### Q.3: My child is excited about going to school.



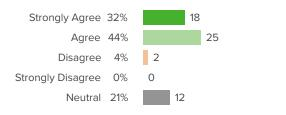
Favorable: 89%

Q.2: My child knows there is an adult at school whom they can go to for help with a personal problem.



Favorable: 89%

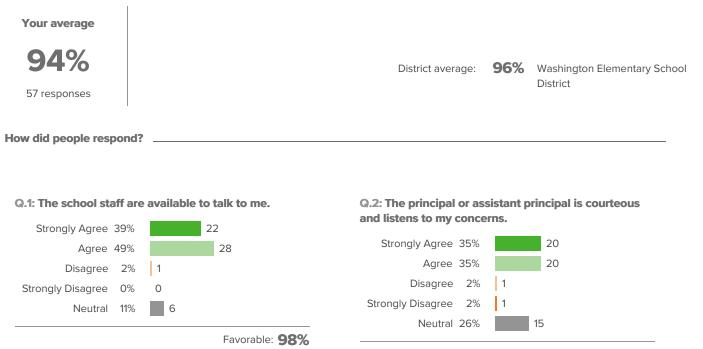
Q.4: The school staff makes decisions that are in the best interest of the students.



Favorable: 96%

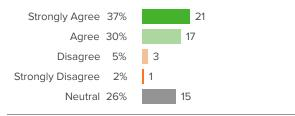


# **Supportive Relationships**



Favorable: 95%

Q.3: The principal or assistant principal responds to my concerns in a professional manner, whether or not he or she agrees with my views.



Favorable: 90%



# **Background Questions**

How did people respond?

Q.1: What is your child's race or ethnicity?

